



- Lesson 6: Talking without words
- Lesson 7: Different or the same
- Lesson 8: Important days
- Lesson 9: Living in the UK

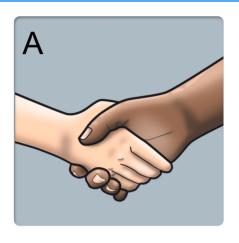
Lesson 6: Talking without words

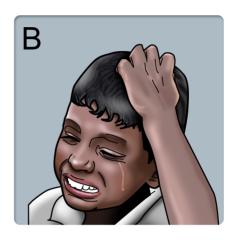
Sometimes you can say something without using words. You "speak" with your face and body.

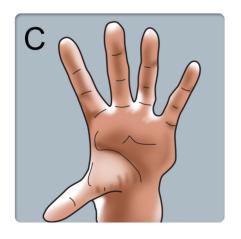
In a group discuss what the following pictures mean to you. Then write what you think they mean in the space below.


Language eeting Hello Keywords: Greeting

Gesture Goodbye













Extended Activity - Greetings: Same or Different?

How would people in your country greet each other? How would people in the UK greet each other? In a group talk about how people in the different situations below would greet each other. Write your answers in the boxes.



Between 2 men		
In the street in the UK	In a street in (your country)	Same or Different?



Between a man and a woman		
In the street in the UK	In a street in	Same or Different?
		J



Between a boy and a girl		
In the street in the UK	In a street in	Same or Different?



Between a grandparent and a grandchild In the street in the UK In a street in Same or Different?



Between a headteacher and student		
In a street in	Same or Different?	



Between 2 friends		
At school in the UK	In a street in	Same or Different?

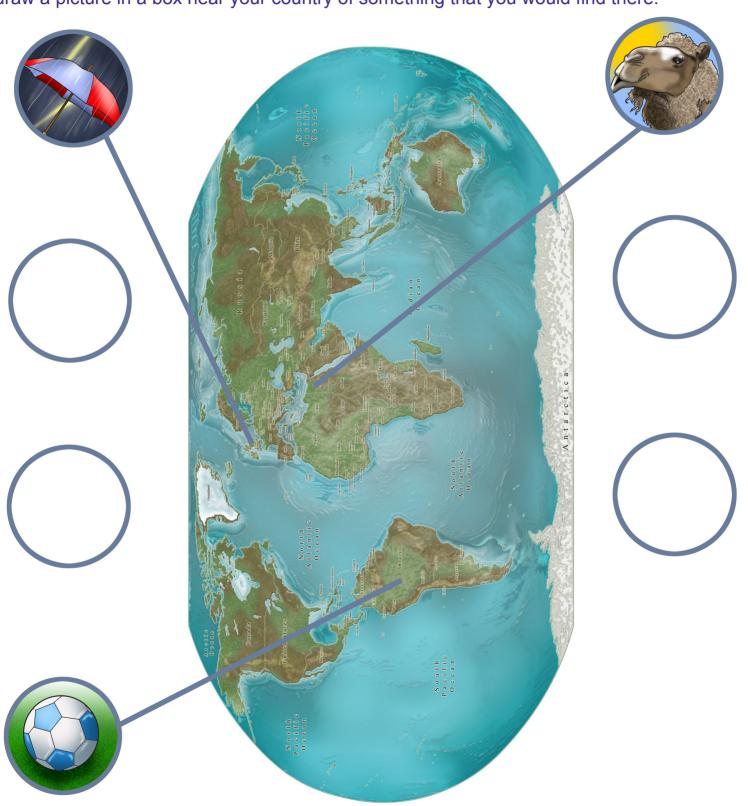


Between a teacher and student		
At school in the UK	In a street in	Same or Different?

Lesson 7: Different or the same?

Keywords: Culture Clothes Food & Drink Beautiful Nice

Look at the map of the world. Can you find your country on it? And do you see the UK? Now draw a picture in a box near your country of something that you would find there.



(Optional: Students can choose to do a mini-presentation on their country and culture using the following topics as a guideline.)



My Country

Clothes

Food & Drink

Language: Same or different

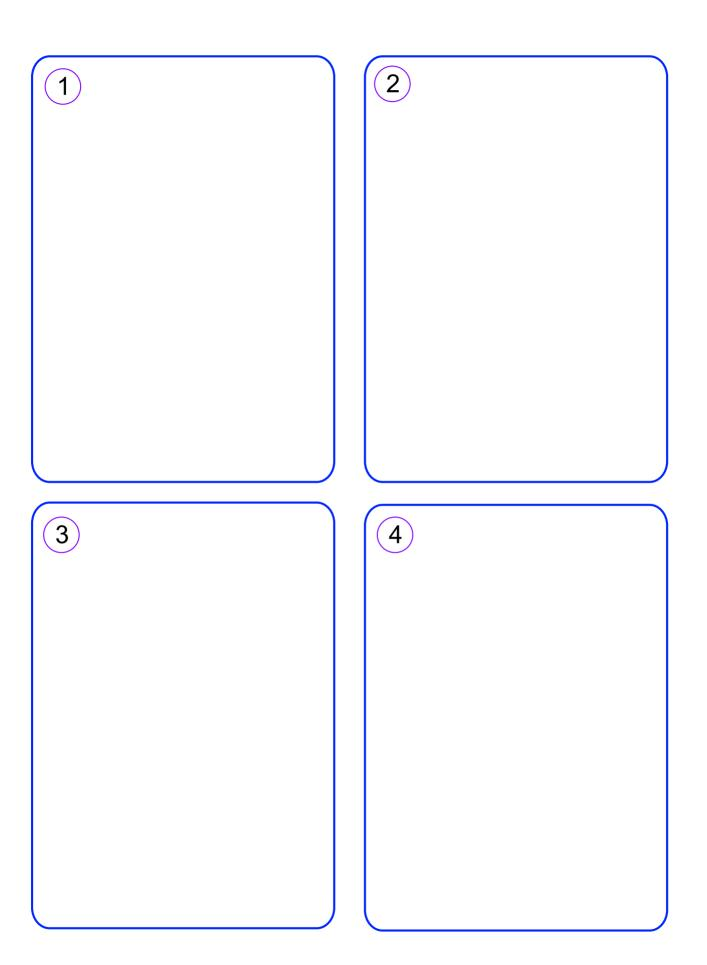
Lesson 8: Important Days

Keywords: Celebrations Religion Calendar Special days Anniversary Holidays Graduation Dates

Look at the pictures below. Are any of the pictures from your country or the UK? What do they mean to you? Think of 4 days that are important to you and draw a picture in each of the boxes on the next page.



Days that are important to me



January	February	March
1 New Years Day	1	1 St David's Day
2	2	2
2 3 4 5 6 7	3	3
4	4	4
5	5	5
6	6	6
	7	7
8	8	8
9	9	9
10	10	10
11	11	11
12	12	12
13	13	13
14	14 Valentine's Day	14
15	15	15
16	16	16
17	17	17 St Patrick's Day
18	18	18
19	19	19
20	20	20 Spring Starts
21	21	21
22	22	22
23	23	23
24	24	24
25	25	25
26	26	26
27	27	27
28	28	28
29	29	29
30		30
31		31








April	May	June
, .p		O O

1 April Fools Day	1 May Day	1
2	2	2
3	3	3
4	4	4
	5	5
6	6	6
7	7	7
8	8	8
9	9	9
10	10	10
11	11	11
12	12	12
13 St George's Day	13	13
14	14	14
15	15	15
16	16	16
17	17	17
18	18	18
19	19	19
20	20	20
21	21 Summer Begins	21
22	22	22
23	23	23
24	24	24
25	25	25
26	26	26
27	27	27
28	28	28
29	29	29
30	30	30
	31	





July	August	September
1	1	1
3	2	2
3	3	3
4	4	4
5	5	5
5 6 7	6	6
7	7	7
8	8	8
9	9	9
10	10	10
11	11	11
12	12	12
13	13	13
14	14	14
15	15	15
16	16	16
17	17	17
18	18	18
19	19	19
20	20	20
21	21	21
22	22	21
23	23	23
24	24	24
25	25	25
26	26	26
27	27	27
28	28	28
29	29	29
30	30	30
31	31	



October	November	December
1	1	1
	2	2
3	3	3
4	4	4
5 6	5 Guy Fawkes' Day	5
6	6	6
7	7	7
8	8	8
9	9	9
10	10	10
11	11	11
12	12	12
13	13	13
14	14	14
15	15	15
16	16	16
17	17	17
18	18	18
19	19	19
20	20	20
21	21	21
22	22	22
23	23	23
24	24	24 Christmas Eve
25	25	25 Christmas Day
26	26	26 Boxing Day
27	27	27
28	28	28
29	29	29
30	30 St Andrew's Day	30
31		New Years Eve





Now look at your completed calenon your calendar. Write a few sent	dar. Talk about why you chose to write certain date cences explaining why these days are important to	ays) you

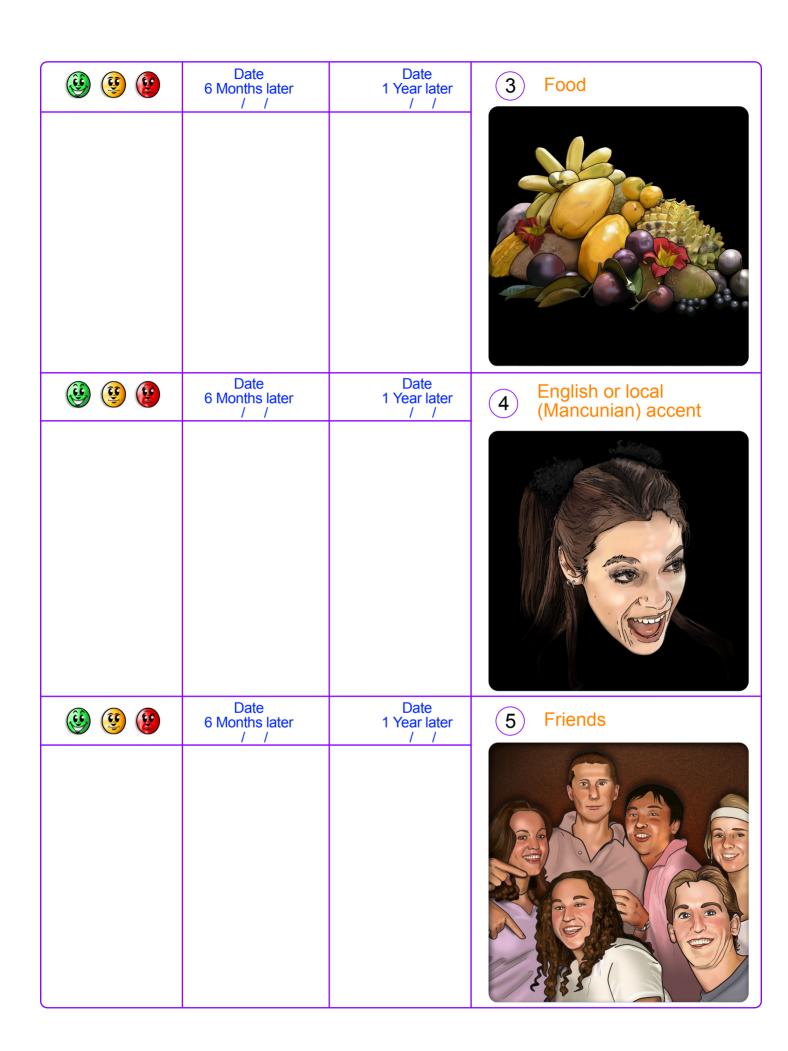
Lesson 9: Living in the UK

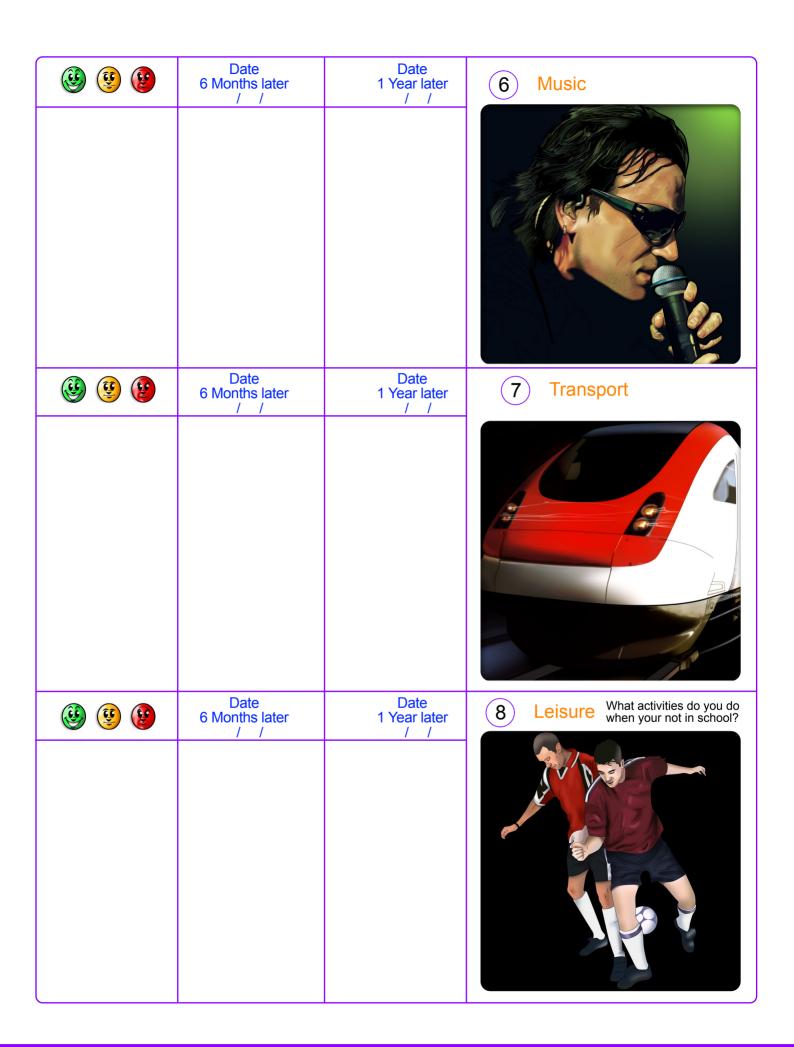
Keywords: Difficult Game Favourite Tradition Personnel

Living in a new country is often different from your own country. The culture is different, the people are different and the language is different. Sometimes this is difficult, sometimes this is easy. Sometimes things are the same in the new country.

In a group discuss the topics below. Draw one of the following faces (9) ir the 1st column to show how you feel about each topic. Repeat this exercise after 6 months. Are there any changes?

3 9 9	Date 6 Months later / /	Date 1 Year later / /	1 School
3 9 9	Date 6 Months later / /	Date 1 Year later / /	2 Money (£) Are you familiar with the English currency
			20 EURO SO





Lesson 6:	Talking without words	I thought this lesson was
Lesson 7:	Different or the same?	I thought this lesson was
Lesson 8:	Important days	I thought this lesson was
Lesson 9:	Living in the UK	I thought this lesson was